Analog Stick Hangeul Input Method Editor

Eru Hojin Kim (20021027)

School of Engineering, Information and Communications University eruhkim .AT. icu.ac.kr

Abstract

Recently, market size of console is getting larger and larger. Functions of them are also variety, some device can access to the Network using Wi-Fi or BlueTooth. Therefore need for input method editor using analog stick, basic input device for console is produced. This paper introduces new analog stick Hangeul input method editor which is based on principles of invention of Hangeul, and experiment to with demo program.

1. Introduction

In May, 2005, Microsoft Corporation (MS) introduced Xbox 360TM, Sony Computer Entertainment (SCE) introduced PlayStation® 3, the new generation of console. MS said that Xbox 360 is the future of entertainment, SCE also emphasis its ability to the development of PS3. Current generation of PlayStation, PlayStation® 2 is now being sold more than 70 million units, sales of XboxTM is also more than 10 million units. Nowadays, console can be used as not only game machine but also network device using Wi-Fi, Ethernet, BlueTooth. Furthermore, portable console such as PlayStation Portable, Nintendo DS are introduced, people try to make portable console be do things as personal digital assistant – PIMS, address book, schedule.

Development of console makes needs of new input method editor for alphabet or Hangeul to input characters efficiently and effectively. But there is no special input device other than analog stick. Analog stick is a single, thumb-operated stick on a game-pad that provides precise. Recently research about analog stick input method editor for alphabet is one of hot issue on text entry. However there is no special research about Hangeul input method editor using analog stick.

This paper refers other alphabet IME and some different Hangeul IME using arrow keys, suggests new analog stick Hangeul IME and experiments it.



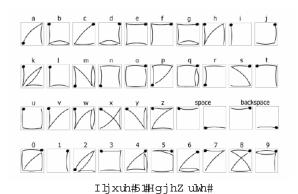
Iljxuh#41#Sod|Vwdwlrq * #6#Ł#5338#Vrq|#Frp sxwhu# Hqwhuwdlqp hqw#

2. Other input method editor using an analog stick

There are some IME using an analog stick. Basically the principles can be categorized into two. One is simplifying the shape of character, and the other is making a rule of combination of direction for each character. EdgeWrite and myText are former one; Quikwriting, MDITIM and weegie are latter one.

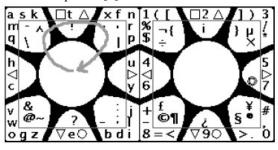
2.1 EdgeWrite

The EdgeWrite[1] text entry method was invented to help enter text with stylus to PDA. Each alphabet or number is equivalent to combination of movement of stick. Movement is detected when stick go thru some area around corners. Figure 2 shows equivalence between movements and the characters. [2]



2.2 Quikwriting

Quikwriting[3] is also stylus based input method originally. It separates input area into 9 areas. It detects combination of path thru the areas and outputs defined character. Figure 3 represents how movement can be converted to alphabet.[4]



Iljxuh#51#Txlnzulwlqj

2.3 MDITIM

MDITIM[5] is very similar method with Quikwriting. Difference is just arrangement of alphabet. Figure 4 is an arrangement of alphabet and directions.

G lihfwirqv	Fkdu#	P rg#	G lhfwlrqv	Fkdu#	P rg#		
QVZ #	d#	D#	Z QHQ#	s#	S#		
VHZ #	e#	E#	Z VHV#	t#	Т#		
HVZ #	f#	F#	Z VQ#	u#	U#		
VZ H#	g#	G#	HVH#	v#	V#		
Z HV#	h#	H#	VQH#	₩#	W#		
HVQH#	堓	I#	VHQ#	x#	X #		
HVQV#	j#	J #	Z QZ V#	у#	Υ#		
Z VZ V#	k#	К#	Z QZ Q#	z #	Z #		
Z QV#	Щ	цŧ	VZ VQ#	{#	[#		
VHVZ #	r#	M#	VZ VH#	#	\#		
Z VZ H#	n#	N#	VZ VZ #	}#] #		
VQV#	¢#	O#	Z HQ#	-#	¥#		
Z VZ Q#	p #	P #	QVH#	fi#	/#		
QVQ#	q#	Q #	Z QHV#	´ #	' #		
Thyph#71#DCTWID#							

Iljxuh#7#PGWIP#

2.4 weegie

weegie[6] is a personal project which allows an analog stick to use as text entry under X11 environment. As Figure 5 represented weegie also similar principles to writing alphabets.



2.5 myText

myText[7] is a input method which convert simplified movement into alphabet. It is a commercial application but information is not open. Figure 7 is an example of typing alphabet using analog stick provided by corporation.

2.6 CLURD

CLURD[8] is a Hangeul IME using 4 arrow keys and one button. CLURD stands for center, left, up, right, down. It is not an analog stick IME, however arrow keys are somewhat similar to analog stick, so I will introduce this method. User inputs simplified version of Hangeul and system convert it to the Hangeul. Figure 6 shows how to input the Hangeul.





3. New analog stick input method editor

3.1 Principles of invention of Hangeul

Hangeul is invented by several scholars in 1443. Hangeul can be categorized into consonant and vowel, Consonant can be separated into 5 categories, guttural sound, velar sound, lingual sound, dental sound, and labial sound. Guttural sound includes \circ , $\overline{\circ}$, velar 

Iljxuh#:1#p |Wh{w#

3.2 Description of principles

In this paper, I suggest a Hangeul analog stick input method editor. A principle of the method is similar to principles of invention of Hangeul. Base consonant, \neg , □, □, \land is located into 4 directions, \circ is also basic consonant however there are only 4 directions for analog stick, and \circ has only $\overline{\circ}$ for variation; it is combined into \square series. From the basic consonant clockwise rotation adds the strokes, counter-clock wise repeat writing letter. For example ¬(move stick to right) and rotate clockwise makes \exists which is made by adding stroke from \neg . $\diamond, \overleftarrow{\diamond}, \exists$ are the exceptions. Why \circ can not be basic direction is represented above, so \circ is located at counter-clockwise from \square . Then $\bar{\circ}$ might be clock-wise from \circ because $\bar{\circ}$ is derived from adding stroke from \circ . But, to make \circ counterclockwise rotation is needed and changing rotation is not good motion; ŏ is derived from counter-clockwise from \circ . \exists is from adding stroke from \Box , but Ξ is more intuitive letter for that position, so it is located at counter-clockwise from ightharpoonup which have same phonetic characteristics.

Inputting vowel uses its shape to determine base direction – short stroke points. For example to input \uparrow , move stick to the right. Similar to consonant, clockwise rotation adds the stroke like from \uparrow to \uparrow . Counter-clockwise rotation is used to input the other vowels, \dashv is derived from \uparrow , so it can be inputted by counter-clockwise from \uparrow . — and \uparrow are also difficult to make position. I set \uparrow as \bot and counter-clockwise, — as \top and counter-clockwise; because when people writes \uparrow ,

people often draw up to down first, when people writes —, people often draw left to right.

To separate consonant and vowel I use one additional button. When user presses the button, system think that user want to input vowel, otherwise consonant.

Figure 9 and 10 shows every combination of directions to input Hangeul.

4. Usability experiment

To know how this IME can be adopted to real situation I made simple demo and experiment application. It is made by Microsoft Visual Basic 6 using DirectInput from Microsoft DirectX 8.1 under Microsoft Windows XP.



Iljxuh#; 地rj Mfk捉 kjP dq#J dp hsdg 单 |# h{shulp hqukkvhg#k W#lqdcrj #vwlfn 4 male users input 30 words which are selected

from 2809 Korean words randomly using Logitech WingMan Gamepad analog stick shown as Figure 8. Length of words, number of stroke, spend time is stored into files. This experiment is continued for four days except one people.

To explain the application specifically, DirectInput gets the position of stick as two dimensions, from 0 to 10000. Position is represented as PictureBox stands left bottom area on Figure 11; blue rectangles are area detects the directions. Button 1 is used to detect whether following movement is for consonant or vowel; Button 2 is for back-space, Button 3 is for space.

٦

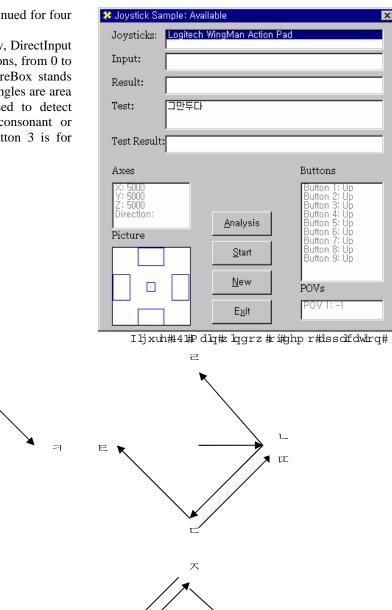
표 ㅎ

нн НН

 \Box


77

Н



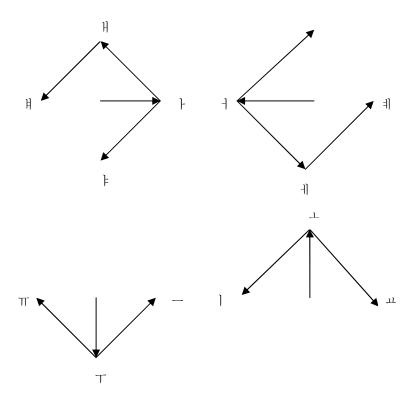
ᆻ

굿



双

Ò



Iljxuh#431#Sulqflsohv#ri#zulwlqj#yrzhov# #

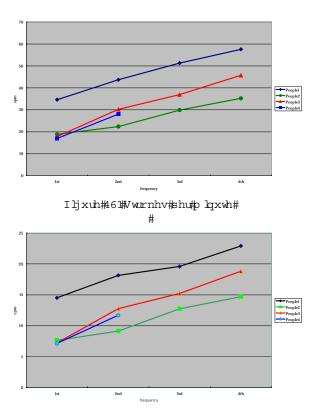
5. Experiment result

Experiment results are stores as file, Figure 15 is data analyzing application which get the data from file and print maximum strokes per minute – in this paper, strokes per minute (spm) means that how many consonants or vowels are inputted in one minute – minimum strokes per minute, average strokes per minute and average characters per minute for one experiment.

People1 People2 People3 People4 1st 34.652 18.858 17.865 17.019 2nd 43.7 22.389 30.205 28.073 3rd 51.293 29.867 36.941 4th 57.576 35.237 45.738 46.805 26.588 22.687 22.546					
2nd 43.7 22.389 30.205 28.073 3rd 51.293 29.867 36.941 4th 57.576 35.237 45.738		People1	People2	People3	People4
3rd 51.293 29.867 36.941 4th 57.576 35.237 45.738	1st	34.652	18.858	17.865	17.019
4th 57.576 35.237 45.738	2nd	43.7	22.389	30.205	28.073
	3rd	51.293	29.867	36.941	
16 905 26 599 22 697 22 546	4th	57.576	35.237	45.738	
40.000 20.000 52.007 22.040		46.805	26.588	32.687	22.546

Iljxuh#15#Jhvxov#ri#dyhudjh#vwurnhv#shu#plqxwhv# #

For four days of experiment, as time goes by, everyone can input the letters faster and faster. Finally one test reaches 50 strokes per minute at final session. Figure 13 shows graph of strokes per minute, Figure 14 shows graph of characters per minute.



Iljxuh#7#Fkdudfwhuv#shu#p lqxwh# Average speed represented as strokes per minutes is

32.16 spm. There's no special Hangeul IME using an analog stick, comparison is difficult, so I compare with keypad Hangeul input method editor such as Cheon Ji In, ez-Hangeul. [10] said that people who adapt the method very well can input the characters faster than 200 spm with two-handed. If they use only one hand, the speed is fall down to 100 spm. With consideration that number of buttons for keypad is more than 12 though analog stick has only 1 stick and 1 button, testers for this experiment are not adapted very well; above speed is fast enough to use in the real world.

🐂 Data Analysis		
d: [data] v	건호전 3,5.tt D (2012) 2015 D (2	×
Username: 조현명4		
Maximum: 77,4194 나중 Minimum: 18,0000 뺑뺑 Average: 36,94057 Avg Char: 15,21082		
	E <u>x</u> it	

Iljxuh#481#Surjudp #wr#dqdo|}h#wkh#gdwd#

6. Conclusion

#

From the experiments, we can conclude that the speed of new IME is practical enough to adopt real system. This IME can be adopted not only input device for console but also input device for very small computers such as watch computers. With more organized research, this idea can be a useful method for next generation computing world.

7. References

- Jacob O. Wobbrock, Brad A. Myer and Htet Htet Aung, "Writing with a Joystick: A Comparison of Date Stamp, Selectioln Keyboard, and EdgeWrite", CHI 2004.
- [2] Jacob O. Wobbrock, Brad A. Myers and John A. Kembel, "EdgeWrite: A Stylus-Based Text Entry Method Designed for High Accuracy and Stability of Motion", Proceedings of UIST 2003, 61-70.
- [3] Poika Isokoski and Roope Raisamo, "Quikwriting as a Multi-Device Text Entry Method", Proceedings of NordiCHI 2004, 105-108, ACM Press, 2004.
- [4] Ken Perlin, "Quikwriting: Continuous Stylus-based Text Entry", Proceedings of the ACM Symposium on User Interface and Software Technology, UIST '98, ACM Press (1998), 215-216.
- [5] Poika Isokoski and Roope Raisamo, "Device Independent Text Input: A Rationale and an

Example", Proceedings of the Working Conference on Advanced Visual Interfaces AVI2000, ACM Press (2000), 76-83.

- [6] Coleman, M., 2001, Weegie, http://weegie.sourceforge.net/
- [7] Co-operwrite, 2002, Mytext web site, http://www.my-text.com/co-operwrite.html
- [8] <u>http://www.clurd.com</u>
- [9] 정연종, "한글은 단군이 만들었다", 도서출판 조이정 인터내셔날, 1996
- [10] 동아일보, "[e-피플]문자메시지'고수' 한국통신프리텔 임기정씨", 2000 http://www.dongailbo.co.kr/fbin/moeum?n=k\$69&a=v&l =2&id=200012030161